


Ignition Transformers

ELECTRONIC IGNITION TRANSFORMERS

This transformer is produced with the electronic technology, the system is vacuum impregnated to ensure the highest rate of insulation. The features of this transformer make it suitable for gas and oil burners where is required continuous power, with smaller size and weight than conventional inductive transformers.

The Applications

The electronic ignition transformer is suitable to be applied to all kind of oil and gas burners, wall hang boilers, hot water high pressure cleaners and anti-mosquito equipment. These applications are indicated by a symbol beside each type of product as follows.



The inlets

These icons represent the inlets types available on every single product

Plug D

Plug K

The outlets

These icons represent the outlets types available on every single product

l plug, horizontal output plug, Ø 4mm	
/ plug, Vertical output plug, Ø 4mm 13.5 mm deep)	

CAPACITANCE DISCHARGE IGNITER TRW	Туре	Vin	Pin	lout cc	Energy	Vout	ED	Та	Output
Ø	TRW1P2	220-240V	7W	5 mA	5 mJ	1x15 kV	100%	60°C	Grounded pole
	TRW1P2R	230V	7W	5mA	5 mJ	1x15 kV	100%	60°C	Grounded pole
	TRW1P4	230V	7W	5mA	5 mJ	1x15 kV	100%	60°C	Grounded pole
	TRW1P4R	220-240V	7W	5 mA	5 mJ	1x15 kV	100%	60°C	Grounded pole
	TRW1S2M	230V	7W	5mA	5 mJ	15 kV	100%	60°C	Insulated
	TRW1S4	230V	7W	5mA	5 mJ	15 kV	100%	60°C	Insulated
	TRW2P2	220-240V	7W	5 mA	5 mJ	1x15 kV	100%	60°C	Grounded pole
	TRW2P4	220-240V	7W	5 mA	5 mJ	1x15 kV	100%	60°C	Grounded pole
	TRW2P4R	220-240V	7W	5 mA	5 mJ	1x15 kV	100%	60°C	Grounded pole

This Ignition transformer is built to satisfy the power requirement of condensing and atmospheric boilers. Thanks to its particular electronic configuration it delivers a very high power output to ensure the ignition even on most difficult conditions. This product is available as "over the gas valve" mounting version. The integrated single pole flame detection signal is available.



RONIC IGNITION TRANSFORMER TRJ	Туре	Vin	Pin	lout cc	lout Burn*	Vout	ED	Та	Output
	TRJ1-20CVD	220-240V	30W	20 mA	15 mA	2x14 kV	100%	60°C	Grounded center
	TRJ2-30VD	220-240V	65W	35 mA	21 mA	2x10 kV	33% su 3'	60°C	Grounded center
	TRJ2-30PVD	220-240V	63W	30 mA	22 mA	1x15 kV	33% su 3'	60°C	Grounded pole

New transformer with higher efficiency and lower cost





*lout Burn.= Current measured on the burner with 5mm spark gap, blowing air and suppressed cables.

TRONIC IGNITION TRANSFORMERS TRK	Туре	Vin	Pin	lout cc	lout Burn*	Vout	ED	Та	Output	Notes
	TRK1-20CVD	220-240V	30W	20 mA	12 mA	2x14 kV	100%	60°C	Grounded center	_
	TRK1-20PCVD	220-240V	30W	20 mA	12 mA	1x15 kV	100%	60°C	Grounded pole	
26	TRK1-30CVD	230V	30W	30 mA	17 mA	2x12 kV	100%	60°C	Grounded center	
	TRK1-30CHD	230V	30W	30 mA	17 mA	2x12 kV	100%	60°C	Grounded center	
150 CS	TRK1-30PCVD	230V	30W	30 mA	17 mA	1x15 kV	100%	60°C	Grounded pole	
(BA)	TRK2-35	220-240V	65W	35 mA	20 mA	2x10 kV	33% on 3'	60°C	Grounded center	
1.1	TRK2-30PVD	220-240V	63W	30 mA	20 mA	1x15 kV	33% on 3'	60°C	Grounded pole	
	TRK2-30PFVD	220-240V	63W	30 mA	20 mA	1x15 kV	33% on 3'	60°C	Grounded pole	
	TRK2-30PVDUS	230V	69W	30 mA	20 mA	1x15 kV	33% on 3'	60°C	Grounded pole	c R1 °us_ 🕅
0	TRK2-30PFVDUS	230V	69W	30 mA	20 mA	1x15 kV	33% on 3'	60°C	Grounded pole	c RL us
3	TRK2-40VD	230V	65W	40 mA	24 mA	2x10 kV	33% on 3'	60°C	Grounded center	
2.	TRK2-40HD	230V	65W	40 mA	24 mA	2x10 kV	33% on 3'	60°C	Grounded center	
light and Carlos	TRK2-40HK	230V	65W	40 mA	24 mA	2x10 kV	33% on 3'	60°C	Grounded center	
	TRK2-40HKL	230V	65W	40 mA	24 mA	2x10 kV	33% on 3'	60°C	Grounded center	
	TRK2-40PVD	230V	65W	40 mA	24 mA	1x15 kV	33% on 3'	60°C	Grounded pole	
*	TRK2-40PHK	230V	65W	40 mA	24 mA	1x15 kV	33% on 3'	60°C	Grounded pole	
	TRK2-40PHKL	230V	65W	40 mA	24 mA	1x15 kV	33% on 3'	60°C	Grounded pole	
	TRK2-40SHK	230V	65W	40 mA	24 mA	15 kV	33% on 3'	60°C	Insulated	
	TRK2-40SVD	230V	65W	40 mA	24 mA	15 kV	33% on 3'	60°C	Insulated	
	TRK1-20CUVD	120V	22W	20 mA	12 mA	2x14 kV	100%	60°C	Grounded center	c W us
	TRK1-20PCUVD	120V	30W	20 mA	12 mA	1x15 kV	100%	60°C	Grounded pole	
	TRK2-30PUVD	120V	60W	26 mA	20 mA	1x15 kV	33% on 3'	60°C	Grounded pole	c W us
	TRK2-30PUFVD	120V	60W	26 mA	20 mA	1x15 kV	33% on 3'	60°C	Grounded pole	c RL us
	TRK2-30UVD	120V	60W	30 mA	20 mA	2x12 kV	33% on 3'	60°C	Grounded center	c W us

This is a standard electronic transformer. The features of this transformer make it suitable for a wide range of applications such oil and gas burners, continuous or intermittent duty, single or double poles.





*lout Burn.= Current measured on the burner with 5mm spark gap, blowing air and suppressed cables.

ELECTRONIC IGNITION TRANSFORMERS TRH	Туре	Vin	Pin	lout cc	lout Burn*	Vout	ED	Та	Output	Notes
	TRH2-30CU	120V	70W	30 mA	25 mA	2x12 kV	100%	60°C	Grounded center	c RL us
	TRH2-30C	230V	60W	30 mA	25 mA	2x12 kV	100%	60°C	Grounded center	
	TRH2-30CQ	400V	60W	30 mA	25 mA	2x12 kV	100%	60°C	Grounded center	
and and an	TRH2-60	230V	100W	50 mA	30 mA	2x12 kV	33% on 3'	60°C	Grounded center	
R	TRH2-40U	120V	90W	40 mA	30 mA	2x12 kv	33% on 3'	60°C	Grounded center	c Su s
							1			

This is a HIGH POWER electronic transformer suitable for heavy oil and gas burners where high spark currents on continuous duty conditions and severe working temperatures are required. It is available on 120V 230V and 400V versions.



The our



6

*lout Burn.= Current measured on the burner with 5mm spark gap, blowing air and suppressed cables.

ELECTRONIC IGNITION TRANSFORMERS TRL	Туре	Vin	Pin	lout cc	lout Burn*	Vout	ED	Та	Output
	TRL12-30C	12V DC	80W	30 mA	22 mA	2x12kV	100%	60°C	Grounded center
	TRL24-30C	24V DC	80W	30 mA	22 mA	2x12kV	100%	60°C	Grounded center
	TRL12-30PC	12V DC	80W	30 mA	22 mA	1x15kV	100%	60°C	Grounded pole
HILLING THE ADDR	TRL24-30PC	24V DC	80W	30 mA	22 mA	1x15kV	100%	60°C	Grounded pole
To a series and a							The inlets		The outlets

This is a 12 and 24 VDC HIGH POWER electronic transformer suitable for heavy oil and gas burners. It is very performant, with high spark currents on continuous duty conditions even on severe working temperatures.

*lout Burn.= Current measured on the burner with 5mm spark gap, blowing air and suppressed cables.

Traditional electro-mechanic transformer, It can be customized in many different versions to fit the requirements of any kind of application like oil and gas burners, high pressure cleaners, anti-mosquito equipments, ozone generators.

The Applications

The conventional ignition transformer is suitable to be applied to all kind of oil and gas burners, hot water high pressure cleaners and anti-mosquito equipment. These application are indicated by a symbol beside each type of product as follows.

Oil Burners	
Gas Burners	
Hot water high pressure cleaners	
Anti-mosquito equipment	

The inlets

These icons represent all the different kind of connetion for each product

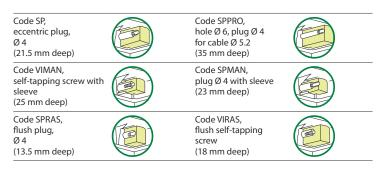


COFI

ignitions


The outlets

These icons represent the outlets types available on every single product



Туре	Vin	Freq	Vout	lout	ED	Output	Notes
TRZ410CL	230V	50Hz	2x2 kV	10 mA	100%	Grounded center	Lamp power supply
TRZ510C	230V	50Hz	2x2,5 kV	10 mA	100%	Grounded center	
TRZ4.509PC	230V	50Hz	1x4,5 kV	9 mA	100%	Grounded pole	
	TRZ410CL TRZ510C	TRZ410CL 230V TRZ510C 230V	TRZ410CL 230V 50Hz TRZ510C 230V 50Hz	TRZ410CL 230V 50Hz 2x2 kV TRZ510C 230V 50Hz 2x2,5 kV	TRZ410CL 230V 50Hz 2x2 kV 10 mA TRZ510C 230V 50Hz 2x2,5 kV 10 mA	TRZ410CL 230V 50Hz 2x2 kV 10 mA 100% TRZ510C 230V 50Hz 2x2,5 kV 10 mA 100%	TRZ410CL230V50Hz2x2 kV10 mA100%Grounded centerTRZ510C230V50Hz2x2,5 kV10 mA100%Grounded center

The smallest conventional transformer of the range, especially developed for the antimosquito equipments, a version can be made with the optional integrated neon lamp power supply.



Transformer TRE Freq Vout lout ED Output Note Type Vin TRE308C 230V 50Hz 1x1,5 kV 8 mA 100% Grounded center TRE510C 230V 50Hz 2x2,5 kV 10 mA 100% Grounded center TRE820 230V 50Hz 2x4 kV 20 mA 19% on 3' Grounded center <u>Me</u> (**\$** TRE210PC 230V 50Hz 1x2 kV 10 mA 100% Grounded pole TRE410PC 230V 50Hz 1x4 kV 100% 10 mA Grounded pole TRE510PC 230V 50Hz 1x5 kV 10 mA 100% Grounded pole TRE820P <u>V</u>E (**\$**) 230V 50Hz 1x8 kV 20 mA 19% on 3' Grounded pole TRE820PISO 230V 50Hz 1x8 kV 19% on 3' Insulated 20 mA Grounded pole

Small dimension transformer, it achieves the same performances of medium size transformers with lower costs, largely used for oil and gas burners, available with the secondary insulated for flame detection by ionization of the flame. It can also be applied to anti-mosquito equipment or ozone generators.



***The whole range is available with input voltages between 100 and 400V

Transformer TRS



Туре	Vin	Freq	Vout	lout	ED	Output	Notes
TRS513C	230V	50Hz	2x2,5 kV	10 mA	100%	Grounded center	ĎE Š
TRS812C	230V	50Hz	2x4 kV	12 mA	100%	Grounded center	ĎE Š
TRS818C	230V	50Hz	2x4 kV	18 mA	100%	Grounded center	\$
TRS820	230V	50Hz	2x4 kV	20 mA	25% on 4'	Grounded center	é Ś
TRS1020	230V	50Hz	2x5 kV	20 mA	25% on 4'	Grounded center	DE S
TRS1020	230V	50Hz	2x5 kV	20 mA	33% on 3'	Grounded center	DE S
TRS1030	230V	50Hz	2x5 kV	30 mA	25% on 4'	Grounded center	
TRS1220	230V	50Hz	2x6 kV	20 mA	25% on 4'	Grounded center	
TRS404PC	230V	50Hz	1x4 kV	4 mA	100%	Grounded pole	
TRS505PC	230V	50Hz	1x5 kV	5 mA	100%	Grounded pole	
TRS508PC	230V	50Hz	1x5 kV	8 mA	100%	Grounded pole	
TRS510PC	230V	50Hz	1x5 kV	10 mA	100%	Grounded pole	
TRS515PC	230V	50Hz	1x5 kV	15 mA	100%	Grounded pole	
TRS6.508PC	230V	50Hz	1x6,5 kV	8 mA	100%	Grounded pole	
TRS606PC	230V	50Hz	1x6,5 kV	6 mA	100%	Grounded pole	
TRS610PC	230V	50Hz	1x6,5 kV	10 mA	100%	Grounded pole	
TRS708PC	230V	50Hz	1x7 kV	8 mA	100%	Grounded pole	
TRS818PC	230V	50Hz	1x8 kV	18 mA	100%	Grounded pole	
TRS820P	230V	50Hz	1x8 kV	20 mA	25% on 4'	Grounded pole	È Ś
TRS723P US	120V	60Hz	1x8 kV	23 mA	25% on 4'	Grounded pole	c W us
TRS820PISO	230V	50Hz	1x8 kV	20 mA	33% on 3'	Grounded pole	Insulated
TRS830P	230V	50Hz	1x8 kV	30 mA	25% on 4'	Grounded pole	
TRS1815CISO	230V	50Hz	1x2 kV	15 mA	100%	Grounded pole	Insulated

Medium-size conventional transformer, suita-ble for all kinds of gas and oil burners, where continuous or intermittent power and achie-vement of higher voltages and currents are required. This serie is available in a great number of variations. It suits very different uses such as burners, high-pressure cleaners, anti-mosquito electric equipment and ionizers.



***The whole range is available with input voltages between 100 and 400V



	Туре	Vin	Freq	Vout	lout	ED	Output	Notes
	TRG1015C	230V	50Hz	2x5 kV	15 mA	100%	Grounded center	È S
	TRG1020C	230V	50Hz	2x5 kV	20 mA	100%	Grounded center	\$
	TRG1035	230V	50Hz	2x5 kV	35 mA	25% on 4'	Grounded center	DE S
	TRG1035 US	120V	60Hz	2x5 kV	35 mA	25% on 4′	Grounded center	c 🔊 us
	TRG1225	230V	50Hz	2x6 kV	25 mA	25% on 4'	Grounded center	
	TRG1230	230V	50Hz	2x6 kV	30 mA	33% on 3'	Grounded center	
	TRG1230	120V	60Hz	2x6 kV	30 mA	25% on 4'	Grounded center	c FN us
	TRG623PC US	120V	60Hz	1x6 kV	23 mA	100%	Grounded pole	c 🔊 us
	TRG820PC	230V	50Hz	1x8 kV	20 mA	100%	Grounded pole	
	TRG835P	230V	50Hz	1x8 kV	35 mA	25% on 4'	Grounded pole	
	TRG1020PC	230V	50Hz	1x10 kV	20 mA	100%	Grounded pole	
	TRG1035P	230V	50Hz	1x10 kV	35 mA	25% on 4'	Grounded pole	
able f e con ents a	ti-			The outle	ets		The inlets	
uitab								$\lesssim / \lambda / \langle \langle \Lambda \rangle$

Large-size conventional transformer, suitab large-flow and heavy fuel burners, where o nuous power and higher voltages or curren required. The versions of this range are suitable for use in large-size transformers and industrial high-pressure cleaners.



***The whole range is available with input voltages between 100 and 400V

i-GAS

Automatic control for gas burners with ignition and flame detection integrated:

It allows the control of a single direct ignition burner till 350kW, with flame detection integrated (single electrode) or separate electrode. i-GAS can freely fit to many different application conditions thanks to its easy programmability.

Some parameters are factory settled and password protected, directive compliant, others are customizable following customer's needs. An advanced self diagnostic system provide through an alphanumeric display all information about the cycle, lock causes, eventual applied device's failures, or burner's failures.

The reset push button, and its warning light, can be remoted through a socket connection.

The ignition transformer provide a high energy spark that warrant the ignition in every situation.

It is possible to use the same ignition electrode both to make ignition and flame readings. For ionization, or with a separate electrode (dedicated), plugging it directly to the control device socket. The socket give to the device easy serviceability, allowing quick plug/unplug operability.

i-GAS represents the burner's supervisor being active all the time the power is on, even when the thermo switch do not require heat. All connected devices are monitored all the time, even in stand by condition. Any uneven failure might be detected before power heat is demanded by the thermo switch.

The circuit configuration allows the manufacturer to simplify cable harness of burners main case.

Technical specification

		-			
Power Supply	230 V ±15%	Pre-blowing	1÷250 s	Minimum ionization current	> 1 µA
Frequency*	50/60 Hz	Pre-ignition	500 ms	ionization current limits	0,5 mA
Power Consumption	3 VA MAX	Safety time on ignition	2÷25 s	Flame detection probe voltage	250 V ac
Power dissipation	2W MAX	Safety time running	1÷12 s	Flame detection probe insulation	> 50 MΩ
Max output's current	3 A @ 230 V cosφ 0.4	Post-blowing	1÷250 s	Flame detection probe wire lenght	< 30 m
Line Fuse	5x20mm RAPIDO 3,15 A	Allowed Post-combustion time	< 20 s	Single electrode wire lenght	< 1 m
Working temperature range	0÷60 °C	Auto shutoff & timer (optional)	00h05m ÷20h50m	Output ignition Voltage	1x15kV ± 10%
Storage temperature range	-20÷80 °C	Ignition Cycle counter	524288	Short circuit ignition current	30mA rms ± 10%
Relative umidity	45÷85 %				
Enclosure Nylon UL94V-0	115x97x41 mm				
IP degree EN60529	IP00				
Weight	400 g MAX				

* Sinusoidal, quasi-sinusoidal, square

Compliance

- Gas Devices directive (2009/142/CE)
- Low voltage directive (2006/95/CE)

Machinery directive (2006/42/CE)

• EMC directive (2004/108/CE)

Conform to EN298

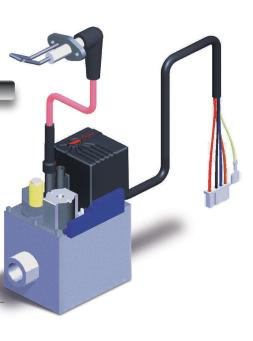
Conform to EN230
Conform to EN746-2
Conform to UNI10156
DPR 15 November 1996 n° 661





TOP MOUNTED VALVE IGNITER

Development of capacitance discharge igniters to be mounted directly on the gas valve's top. This igniter is been studied for the application on wall hang boilers where the spaces are narrow and the wiring harness need to be simplified. The transformer can drive the solenoid valves directly or with an inner DC converter. Only one wire is connected with the control device providing Ignition power, flame signal and valve driving power. The output wire is used both for ignition and flame detection with single electrode. Different version are available to be fitted on each valve.





ACCESSORIES


Connector, diameter 4 mm, overmolded. 90° Connector, diameter 6.3 mm, with terminal cover.

Cable in silicone/copper or silicone/ carbon fiber,

diameter 7 mm. Custom-made length.

Code: 15MI152457

transformer on any surface. Code: 15MI152452 Kit with screws and nuts available Kit with screws and nuts available





COFI srl Via Castagnole, 58/A 31100 Treviso - ITALY

Tel.	+39 0422 432 635 +39 0422 432 903
Fax	+39 0422 432 802
Web	www.cofisrl.it

E-mail cofi@cofisrl.it